
# armfield

# PCT SERIES: PROCESS CONTROL TECHNOLOGY



# Multi-function Process Control Teaching System – PCT40 Range



# Capabilities

- ► The basic PCT40 is used under computer control to demonstrate a variety of single control loops. It can be quickly reconfigured between processes, such as level control, temperature control, flow control and pressure control. The advanced software enables the student to change the control parameters, record results and analyse the results for the different configurations
- The PCT41 expands on the capabilities of the PCT40, and offers a wider range of control loops and strategies, including remote set points, dual loops, and fluid property control (using conductivity). Again all of these are under software control

UK office - email: sales@armfield.co.uk tel: +44 (0) 1425 478781 (for ROW) USA office - email: info@armfield.inc tel: +1 (609) 208-2800 (USA only)

- Other accessories are available, including a control console with commercial PID controller, plus a pH probe and a pneumatic valve for those wishing to implement specialised demonstrations
- Large range of demonstrations configurable by the end user
- Computer control as standard
- Computer generated loop disturbances for repeatability, enabling small variations in control parameters to be investigated
- Flexible system, suitable for project work

lssue: 7			Applic	ations
URL: http://www.armfield.co.uk/pct40	ChE	ME	CE	IP

We reserve the right to amend these specifications without prior notice. E&OE © 2019 Armfield Ltd. All Rights Reserved

# armfield.co.uk

## **PCT40 Basic Process Control System**

The PCT40 contains everything that is needed to perform a range of single-loop process control experiments in conjunction with a PC.

It includes a variable volume process tank, a hot water tank with electric heater and indirect heating/cooling coil, a hot water pump, two non-dedicated pumps, three on/off solenoid valves and a proportioning valve. The instrumentation includes temperature sensors, two differential water pressure sensors, a mechanical level sensor (float switch) and an electronic level sensor (conductivity). The inlets and outlets of the various pumps, valves and tanks incorporate selfsealing quick release fittings. This enables the configuration to be quickly changed, offering a wide variety of different loops.

The PCT40 includes a computer interface (USB), and all of the parameters can be controlled directly from the computer, (i.e. the pump speeds, the valve positions and the heater power). The computer also displays the readings from the various measurement sensors.

The software supplied with the unit includes on/off, time proportioned and proportional/integral/derivative (PID) algorithms where all the parameters are easily accessed and adjusted by the user. This approach means that a separate electronic console is unnecessary for most applications.

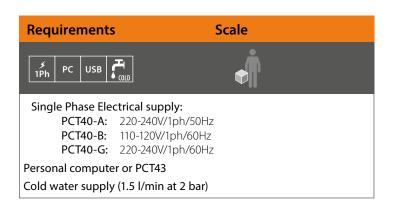
The flexible nature of the system also enables a wide variety of different disturbances to be applied to the loops to permit the effectiveness of the control parameters to be compared. As all these disturbances are under software control, they can be repeated precisely during the optimisation process, thus enabling an excellent degree of fine-tuning to be implemented.

A pressure regulating valve with filter is also included to isolate the equipment from fluctuations in the water supply pressure.

The type of loops achievable with the basic PCT40 include:

- Tank water level by varying input flow
- Water flow rate by varying pump speed
- Temperature of water in a vessel by varying the heater power
- Temperature of water heated indirectly by varying the flow rate

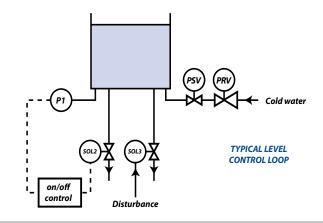
(All these loops are under software control)



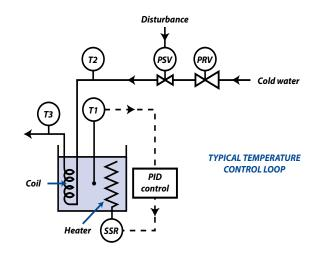
Overall dimensions		
Length	1.0m	
Width	0.54m	
Height	0.7m	
Packed and crated shipping spec	ifications	
Volume	0.4m <sup>3</sup>	
Gross weight	40kg	



#### PCT40 Basic Process Control System



Outflow control using an on/off controller(pressure sensor to solenoid valve)



Direct heating/batch operation using a PID controller (temperature sensor to heater power control via solid state relay)

#### **Ordering codes**

PCT40-A:	220-240V/1ph/50Hz	
PCT40-B:	110-120V/1ph/60Hz	
PCT40-G:	220-240V/1ph/60Hz	

# **PCT41 Process Vessel Accessory**

The PCT41 extends the capability of the basic PCT40 by adding an additional process vessel, complete with a heating/cooling coil and a stirrer. The inputs and outputs incorporate quick release fittings, enabling the PCT41 to be added quickly and easily.

The PCT41 also includes a conductivity probe to enable cost-effective fluid property demonstrations to be performed.

The addition of the process vessel enables more complex process control problems to be addressed, including remote set point demonstrations. Again these all take place with the repeatability advantages that electronic and software control brings.

Additional loops that can be implemented with the PCT41 include:

#### Single loops in combination:

- Conductivity control of reactor contents by varying flow rate of one component
- Temperature control of reactor contents by varying heating fluid flow rate
- Temperature control of heating fluid by varying heater power

#### Remote set point control:

- Ratio control of two flows (Fig 1)
- Cascade control of conductivity and flow (Fig 2)
- Feed-forward control of flow to flow
- ► Feed-forward control of flow combined with feedback control of conductivity

(All these loops are under software control)

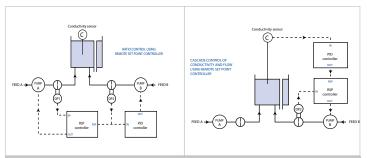


Fig 1: Ratio control of two flows

Fig 2: Cascade control of conductivity and flow

Requirements	Scale
PCT40	<b>e</b> i
PCT40	

#### **Overall dimensions PCT41**

Length	0.3m		
Width	0.25m		
Height	0.45m		
Packed and crated shipping specifications			
Volume	0.1m <sup>3</sup>		
Gross weight	20kg		

# **Ordering codes**

PCT41



#### PCT42 pH Sensor Accessory

The PCT41 includes a conductivity probe as part of the basic supply. This conductivity probe can be used to demonstrate fluid property control systems without the maintenance problems, which can be experienced with pH probes. However, as pH control is probably the most common industrial application of this type of control system, users may wish to implement true pH control loops. This can easily be implemented by adding the PCT42 pH Sensor Accessory to the combined PCT40 + PCT41 systems.



PCT42

Requirements	Scale
PCT40 PCT41	•
PCT40 and PCT41	
Overall dimensions PCT42	

Length	0.012m	
Width	0.012m	
Height	0.12m	
Packed and crated shipping specifications		
Packed and crated shipping spec	ifications	
Packed and crated shipping spec Volume	c <b>ifications</b> 0.01m <sup>3</sup>	

#### **Ordering codes**

PCT42

# **PCT43 Electronic Console**

The PCT43 is an electronic console that can be used to control the PCT40 (+PCT41/42) instead of a computer. It includes controls for the pumps, valves and heater, plus a display for the sensors. It incorporates a commercial PID controller, complete with RS232 interface. Other facilities include four 20mA interfaces and selector switches to enable many of the different configurations to be implemented without using external jumper connections.

The PCT43 enables all of the PCT40 and PCT41 single-loop configurations to be implemented without using a computer. Using this console also enables the sensor data to be logged and displayed on a computer (using the PCT40 USB interface), but with the control functions being implemented in the PCT43 hardware, rather than the computer software.

Facilities include:

- Use of a commercial PID controller
- Simple interfacing to other PLC and/or PID controllers
- ► Use of four 20mA interfaces
- Use of serial communications (RS232) in a control system
- Simple SCADA demonstration (requires PC)



#### PCT43

Requirements	Scale	
PCT40		
РСТ40		

# **Overall dimensions PCT43**

Length	0.365m	
Width	0.27m	
Height	0.275m	
Packed and crated shipping specifications		
Volume	0.1m <sup>3</sup>	
Gross weight	15kg	

# **Ordering codes**

PCT43

### PCT44 Pneumatic Valve Module Accessory

The PCT44 is a pneumatic control valve, plus associated components, for use with the PCT40/41 system. Retaining the flexible concept of the whole range, it can be plumbed into many of the flow control loops, and provides a good illustration of pneumatic valve technology.

Note: This accessory requires a compressed air supply



PCT44

Requirements	Scale	
PCT40 COMP. AIR		
▶ PCT40		
Requires a clean supply of c	compressed air of at least 21ps	i

Overall dimensions PCT44		
0.35m		
0.35m		
0.4m		
Packed and crated shipping specifications		
0.1m <sup>3</sup>		
26kg		

# Ordering codes

PCT44

## Software Capability

The system is supplied with a complete educational software package with a wide range of facilities and functions. For most applications the computer is the primary interface between the user and the equipment.

The software displays real-time process mimic diagrams, with readings of the relevant sensor outputs, and controls for the system inputs. The on/off, time proportioned and PID control algorithms are accessible through 'pop-up' control boxes, which give the user access to all the key control parameters, including the proportional band, the integral time and the derivative effect.

The software is supplied with detailed mimic diagrams, and full instructional help texts for ten predetermined student exercises when using PCT40 and an additional four exercises when using PCT41. These predetermined strategies have been carefully chosen to illustrate a wide range of the system capability and possible control strategies, ie level, flow, temperature, pressure, fluid characteristics, single PID loops, cascade and multiple loops, remote setpoints, etc. However, because of the flexibility of the system, many more control situations are configurable than it is possible to provide predefined student exercises for. Because of this, Armfield have included a user configurable option with the software, which enables the full range of capability from the system to be explored. This is particularly useful for student project work.

Whichever configuration is being used, the software provides powerful data logging and graph plotting facilities, together with sensor calibrations and a wide variety of display and data export options.

The computer communicates to the PCT40 using a standard universal serial bus (USB) interface.

When used with the PCT43, the software also provides a simple SCADA demonstration. The process is controlled using the PID controller in the PCT43, but the P, I & D values can be accessed and varied by the computer, using the RS232 interface. At the same time the status of the process can be displayed on the computer by using the USB interface for data logging only.

#### **Universal Software Interface**

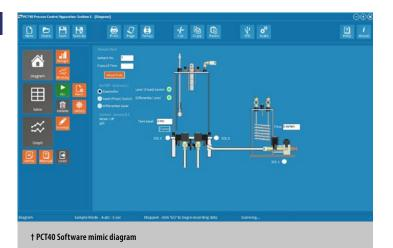
For users who wish to write their own software, eg in Matlab or LabVIEW<sup>™</sup>, full instructions are given for communications with the PCT40 via its built in USB interface. Advanced users are also given the facility to include their own process control algorithm, written in a suitable language such as C++. This is useful for exploring advanced and non-linear control systems.



# Mains electrical supply:

110 to 240 V, 50 or 60 Hz. (Note, the units are supplied with¬ IEC leads to suit European and UK 230V, 50Hz outlets and USA 115V, 60 Hz outlets.)

PC computer with 2 spare USB ports (not supplied by Armfield) or external controller (PCT54 or PCT55)



It is possible to control the PCT40/41 loops using external PLC devices or PID controllers. These can be connected directly to the PCT40 for specific configurations. However, with the PCT43 electronic console it becomes very easy to connect up the inputs and outputs to enable a range of loops to be demonstrated.

Armfield offer two external units in addition to the PCT43 that can be used for this purpose:

#### PCT19BR Industrial PLC Unit

The PCT19BR is an example of a typical industrial PLC that can be found in many large scale process control applications. It is based on the Allen Bradley SLC500, and includes the Allen Bradley Al ladder logic programming software.

#### PCT20H Industrial PID Controller

The PCT20H is an example of a typical industrial PID controller that can be found in many large scale process control applications. The controller includes an RS485 interface and RS232 to RS485 converter that enables connection directly to a PC with serial interface.

#### PCT23MkII Process Plant Trainer


The PCT23MkII is a bench top process plant trainer used extensively in undergraduate engineering education and for training plant supervisors and operators.

It uses an industrial HTST pasteurisation plant to demonstrate a complete range of process control methods and strategies as used in industry.

The trainer incorporates an industrial style three stage plate heat exchanger with chevron plates for increased turbulence and efficiency. A conductivity sensor enables concentration measurement.

Equipment Selection	Computer control			Hardware control
	Single-loop	Multi-loop	Remote Set-point	Single-loop
Level	PCT40			PCT40+43
Flow		PCT40		PCT40+43
Temperature		PCT40		PCT40+43
Pressure (basic)		PCT40		PCT40+43
Pressure (using pneumatic control valve)	PCT40 + 44			PCT40 + 43 + 44
Fluid Property (conductivity)	PCT40 + 41	PCT40 + 41	PCT40 + 41	PCT40 + 41 +43
Fluid Property (pH)	PCT40 + 41 + 42	PCT40 + 41 + 42	PCT40 + 41 + 42	PCT40 + 41 +42 + 43

## PCT Loops with external controllers



ph Sensor Accessory- PCT42

# **Ordering Specification**

A multi-function process control teaching system, capable of demonstrating level, flow, pressure and temperature control loops

- Bench mounted and includes a built-in USB computer interface
- Options include: reactor vessel with conductivity measurement, pH measurement, pneumatic control valve and electronic console
- Includes the following process control demonstrations:

#### **Process principles**

- Calibration of sensors (via PC software)
- Inflow control
- Outflow control
- Direct heating
- Indirect heating
- Batch operation
- Continuous operation
- Effect of sensor lag (eg thermometer pocket)
- Effect of system time constant (eg volume change)
- Effect of dead time (eg holding tube)
- Effect of mixing/stirring (requires PCT41)

#### Measured variables

- Level on/off switch (fixed hysteresis)
- Level differential on/off switch (adjustable hysteresis)
- Level proportional pressure sensor (slow system response)
- Flow proportional turbine sensor
- Temperature on/off switch (fixed hysteresis)
- Temperature proportional thermocouple sensors
- Static pressure proportional sensor (fast system response)
- Differential pressure proportional pressure (fast system response)
- pH proportional sensor (requires PCT41 and PCT42)

## Controller types

- Manual control
- Effect of reverse/direct action
- On/off output with hysteresis
- Time proportioned output with adjustable P, I & D terms and cycle time
- PID proportional output with adjustable P, I & D terms
- Remote setpoint control (requires PCT41)
- Ratio, cascade and feedforward with feedback loops (requires PCT41)

#### Controlled variables

- On/off flow control via solenoid valves
- Time proportioned flow control via solenoid valves
- Proportional flow control via pump speed
- Proportional flow control via electrical proportioning valve
- Proportional flow control via pneumatic proportioning valve (requires PCT44)
- On/off heater power control via solid state relay
- Time proportioned heater power control via solid state relay
- Proportional heater power control via solid state relay









Armfield standard warranty applies with this product



# Aftercare

Installation Commissioning Training Service and maintenance Support: armfieldassist.com

# Knowledge base

> 28 years' expertise in research & development technology
> 50 years' providing engaging engineering teaching equipment

Benefit from our experience, just call or email to discuss your laboratory needs, latest project or application.